

Architectural Heater KAWH Series



- Factory-lubricated Motor
- Smart Limit Protection
- Bottom air outlet
- Standard color: bright white
- 10" minimum clearance
 - 160 CFM fan
- Built-in tamperproof thermostat
- Standard 140°F wiring
- 1-year warranty against defects

The Architectural Heater

The KAWH provides heavy duty elegance. in an architectural heater and quick heat in areas affected by cold drafts. Its corrosionresistant aluminum front is offered in several colors. The appearance of the overall finish will not change over time. The control is hidden to avoid tampering. Powered by a closed factory lubricated motor, the fan blows warm air downward to create air circulation. Excellent for use in apartment complexes, commercial buildings, entryways, stairwells or garages.

| Ordering Information | | *Add suffix -A for optional Almond color | | | |
|----------------------|-------|--|-----------|-----------|-----------------|
| MODEL | UPC | VOLTS | WATTS | AMPS | SHIP WEIGHT Ibs |
| KAWH2020 | 30800 | 208 | 2000 | 9.6 | 24 |
| KAWH2040 | 30802 | 208 | 4000 | 19.2 | 24 |
| KAWH2048 | 30804 | 208 | 4800 | 23.07 | 24 |
| KAWH2080* | 30806 | 208 | 8000 | 38.46 | 50 |
| KAWH2415 | 30808 | 240/208 | 1500/1125 | 6.25/5.4 | 24 |
| KAWH2420 | 30810 | 240/208 | 2000/1500 | 8.3/7.2 | 24 |
| KAWH2430 | 30812 | 240/208 | 3000/2250 | 12.5/10.8 | 24 |
| KAWH2440 | 30814 | 240/208 | 4000/3000 | 16.6/14.4 | 24 |
| KAWH2448 | 30816 | 240/208 | 4800/3600 | 20.0/17.3 | 24 |
| KAWH2460* | 30818 | 240/208 | 6000/4500 | 25.0/21.6 | 50 |
| KAWH2480* | 30820 | 240/208 | 8000/6000 | 33.3/25.0 | 50 |
| KAWH2715 | 30822 | 277 | 1500 | 5.4 | 24 |
| KAWH2720 | 30824 | 277 | 2000 | 7.2 | 24 |
| KAWH2730 | 30826 | 277 | 3000 | 10.8 | 24 |
| KAWH2740 | 30828 | 277 | 4000 | 14.4 | 24 |
| KAWH2748 | 30830 | 277 | 4800 | 17.3 | 24 |
| KAWH2760* | 30832 | 277 | 6000 | 21.6 | 50 |
| KAWH2780* | 30834 | 277 | 8000 | 28.8 | 50 |
| KAWH4815 | 30836 | 480 | 1500 | 3.1 | 28 |
| KAWH4820 | 30838 | 480 | 2000 | 4.1 | 28 |
| KAWH4830 | 30840 | 480 | 3000 | 6.2 | 28 |
| KAWH4840 | 30842 | 480 | 4000 | 8.3 | 28 |
| KAWH4848 | 30844 | 480 | 4800 | 10.0 | 28 |
| KAWH4860* | 30846 | 480 | 6000 | 12.5 | 50 |
| KAWH4880* | 30848 | 480 | 8000 | 16.6 | 50 |

Single unit width 16 1/8" *Denotes double unit (31 7/8" W)

Architectural Heater KAWH Series

Engineering Specifications

Contractor shall supply and install KAWH Series in-wall mounted forced-air electric heaters by King Electrical Mfg. Company,

of the wattage and voltage as indicated on the plans.

Motor: Closed, factory-lubricated motor.

Fan: 160 cfm fan (1.5 to 4.8 kW); 2 160 cfm fan (6 to 8 kW)

Thermostat: Built-in tamperproof thermostat included (32°F - 120°F) **Elements:** Durable tubular heating element with fins.

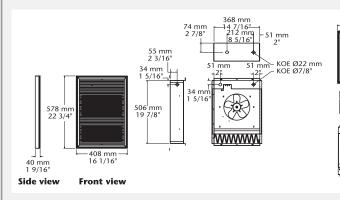
Thermal Overload: High-limit temperature control with automatic reset.

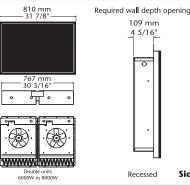
Fan / Heat / Off Switch: Fan delay purges heater of residual heat (Any remote thermostat or relay must be connected to the heater control terminal block.)

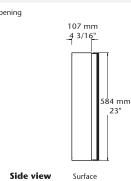
Wall-box: Minimum clearance from the floor and adjacent walls: 10". **Grill:** Extruded aluminum front grille, 1/8" thick.

Options: Wired for remote thermostat, and surface wall-box. **Approvals:** cCSAus

Dimensional Data







Options

| ADD SUFFIX | DESCRIPTION |
|------------------------|---|
| -BW | White Color |
| -AM | Almond Color |
| -NL -AE -BZ | Semi-Gloss Black (10% upcharge applies) |
| -AE | Metallic Silver (10% upcharge applies) |
| -BZ | Bronze Color (10% upcharge applies) |
| -CM | Metallic Charcoal Color (10% upcharge applies) |
| -AL | Aluminum (10% upcharge applies) |
| -SA | Sand (10% upcharge applies) |
| Control Options | *Thermostat is not INSTALLED IN HEATER WITH FACTORY INSTALLED RELAY OPTIONS |

| MODEL | DESCRIPTION | |
|----------------|---|--|
| Product no-RT* | Factory Installed 24V Relay with Transformer | |
| Product no-R* | Factory Installed 24V Relay without Transformer | |
| KAWH-DIS20 | Factory Installed Disconnect Switch 277V & Less Double Pole 20A | |
| KAWH-DIS40 | Factory Installed Disconnect Switch 600V Max. Three Pole 40A | |
| KAWH-IV | Factory Installed Fan Switch | |
| Accessories | | |

Accessories

| MODEL | DESCRIPTION |
|-----------|--------------------------------------|
| KAWH-BSA | Surface Mounting Box -1500W to 4800W |
| KAWH-BSA2 | Surface Mounting Box -6000W to 8000W |